



TEST REPORT

IEC 60968 and/or EN 60968

Self-ballasted lamps for general lighting services

Safety requirements

| Report reference No | 3006889.50-QUA/LI |
|---|---|
| Tested by (printed name and signature): | Cliff Fung |
| Approved by (printed name and signature): | Roy Yip |
| Date of issue: | 2011-03-09 |
| Testing Laboratory Name: | DEKRA Certification Hong Kong Limited |
| Address: | |
| Testing location: | CBTL ⊠ CCATL □ SMT □ TMP □ |
| Address | as above |
| Applicant's Name | Matrix Lighting Limited |
| Address | Room 223-231, 2/F., East Wing, Tsim Sha Tsui Centre, |
| : | 66 Mody Road, Tsim Sha Tsui East, Kowloon, Hong Kong |
| Test specification | |
| Standard: | IEC 60968:88 (1 st Edition) + A1:91 + A2:99 |
| | and EN 60968:90 (1 st Edition) + A1:93 + A2:99 |
| | + Australia national deviation (AS/NZS 60968: 2001) |
| Test procedure: | СВ |
| Non-standard test method: | N/A |
| Test Report Form No. | IECEN60968A |
| TRF originator: | SGS Fimko Ltd |
| Master TRF: | dated 2002-01 |
| Copyright © 2001 IEC System for Confo | ormity Testing and Certification of Electrical Equipment (IECEE), |

Geneva, Switzerland. All rights reserved.

This publication may be reproduced in whole or in part for non-commercial purposes as long as the IECEE is acknowledged as copyright owner and source of the material. IECEE takes no responsibility for and will not assume liability for damages resulting from the reader's interpretation of the reproduced material due to its placement and context.



Page 2 of 18 Report No.: 3006889.50-QUA/LI

| Test item description | MR16 LED lamp |
|------------------------------|---|
| Trademark: | VIRIBRIGHT |
| Manufacturer: | same as applicant |
| Factory: | Zhong Shan Ban Fu Micami Toys Factory Sha Guo Industrial Zone, Ban Fu Country, ZhongShan City, Guangdong Province, China ZhongShan Wei Heng Plastic Industry Co.,Ltd. North Banfu Road, Banfu town, Zhongshan, Guangdong, China |
| Model and/or type reference: | 50-32MR |
| Rating(s) (V; Hz): | 12 Vdc/ac, 50/60 Hz; 3,2 W; 280mA; GU5,3 |



Page 3 of 18 Report No.: 3006889.50-QUA/LI

Copy of marking plate







50-32MR MR16/GU5.3 Made In China Z1108 CW

Summary of testing

Full test according IEC/EN 60968 exept cl. 12 with additionally cl. 13, 15, 16, 17, 19 of IEC/EN 62031, IEC/EN 62471 and IEC/EN 60061-1 sheets 7004-109-2 (GU5,3)

The MR16 LED lamps were tested according IEC/EN 62471. Model: 50-32MR has been classified as Exempt Group.



Page 4 of 18 Report No.: 3006889.50-QUA/LI

Test items particulars:

Lamp cap GU5,3

Lamp identification LED

Commission received from: -

Date 2011-03-09

Electrical safety class III

IP number IP20

.....

Test case verdicts

Test case does not apply to the test object ...: N/A

Test item does meet the requirement: P(ass)

Test item does not meet the requirement: F(ail)

Testing

General remarks

This report is not valid as a CB Test Report unless signed by an approved CB Testing Laboratory and appended to a CB Test Certificate issued by a NCB in accordance with IECEE 02.

This report shall not be reproduced except in full without the written approval of the testing laboratory. The test results presented in this report relate only to the item(s) tested.

"(see enclosure #)" refers to additional information appended to the report.

"(see appended table)" refers to a table appended to the report.

Throughout this report a comma (point) is used as the decimal separator.

The product complied with the following standards:

- IEC 60968:88 (1st Edition) + A1:91 + A2:99;
- EN 60968:90 (1st Edition) + A1:93 + A2:99;
- IEC/EN 62031:2008 (the following clauses are applicable 13, 15, 16, 17, 19)
- IEC 62471: 2006;
- EN 62471:2008;
- IEC/TR 62471-2:2009
- Australia national deviation (AS/NZS 60968: 2001)

All tests are performed by both 12Vdc and 12Vac.

General product information:

12 V LED lamps with GU5,3 cap.

Each model has three different colour temperature: warm white (2900K), natural white (4200K) and cool white (5500K).



Page 5 of 18 Report No.: 3006889.50-QUA/LI

| Clause | Requirement – Test | Result - Remark | Verdict |
|--------|--|-----------------|---------|
| 0.000 | Troquiroment Took | Troodic Tromain | roraio |
| | SAFETY REQUIREMENTS | | Р |
| | | | · |
| 4 | MARKING | | Р |
| 4.1 | 1) Mark of origin | | Р |
| | 2) Rated voltage/voltage range (V) | | Р |
| | 3) Rated wattage (W) | | Р |
| | 4) Rated frequency (Hz) | | Р |
| 4.2 | 1) Lamp current (A) | | Р |
| | 2) Burning position if restricted | | N/A |
| | 3) The mechanical stress caused by the weight of the lamp in the luminaire | | N/A |
| | 4) Special conditions or restrictions observed for lamp operation; operation in dimming circuits | | N/A |
| | Not suitable for dimming; symbol used | Mark on packing | Р |
| 4.3 | Presence and legibility of the marking by visual inspection | | Р |
| | 2) The durability of the marking is checked by rubbing lightly with water and hexane for 15 s | | Р |
| | 3) Availability of information by visual inspection | | Р |
| 5 | INTERCHANGEABILITY | | Р |
| 5.1 | Interchangeability shall be ensured by the use of caps in accordance with IEC 60061-1 | | Р |
| 5.2 | Compliance of the combination of cap and bulb is checked by the use of qauqes | | N/A |
| | B22d or B15d: | | N/A |
| | A max. and A min. gauge 7006-10/11 | | N/A |
| | D1 max. gauge 7006-10/11 | | N/A |
| | N min. gauge 7006-10/11 | | N/A |
| | Diametrical position of the pins: | | N/A |
| | Insertion in lampholder gauge 7006-4A | | N/A |
| | Retention in lampholder gauge 7006-4B | | N/A |
| | E27: | | N/A |
| | Max. dimension of the screw thread gauge 7006-27B | | N/A |



Page 6 of 18 Report No.: 3006889.50-QUA/LI

| | IEC 60968 and/or EN 60968 | | | | | |
|--------|--|---------|-----|--|--|--|
| Clause | Requirement – Test | Verdict | | | | |
| | Min. major diameter of the screw thread gauge 7006-28A | | N/A | | | |
| | Contact making gauge 7006-50 | | N/A | | | |
| | E26: | | N/A | | | |
| | Max. dimensions of the screw thread 7006-27D | | N/A | | | |
| | Max. major diamater of the screw thread 7006-27E | | N/A | | | |
| | E14: | | N/A | | | |
| | Max. dimensions of the screw thread 7006-27F | | N/A | | | |
| | Min. major diameter of the screw thread 7006-28B | | N/A | | | |
| | Contact making 7006-54 | | N/A | | | |
| 5.3 | Mass not exceeding 1 kg | 35 g | Р | | | |
| | Bending moment not exceeding 2 Nm | < 2 Nm | Р | | | |

| 6 | PROTECTION AGAINST ELECTRIC SHOCK | N/A |
|---|--|-----|
| | Lamps shall be so constructed that no internal metal parts or live parts are accessible, when the lamps is installed in a prescribed lampholder. Compliance is checked by means of the standard test finger with force of 10 N | N/A |
| | Edison screw caps compliance with gauge IEC 60061-3, sheet 7006-51A for E27 caps | N/A |
| | and sheet 7006-55 for E14 caps | N/A |
| | B22 or B15 caps compliances with normal incandescent lamps | N/A |
| | External metal parts shall be so designed that live parts are not accessible (test of Cl. 7) | N/A |

| 7 | INSULATION RESISTANCE AND ELECTRIC STRENGTH AFTER HUMIDITY TREATMENT | | Р |
|-----|---|-------------------|-----|
| 7.1 | After storage 48 h at a 9195 % relative humidity and at 2030 C | | Р |
| | Insulation resistance with 500 V d.c., required \geq 4 M Ω . | 100 Vdc; > 100 MΩ | Р |
| 7.2 | Immediately after the insulation resistance test, electric strength test for 1 min. | | Р |
| | Type HV (220 250 V): 4000 V rms | | N/A |
| | Type BV (100 120 V): 2xU + 1000 V | | N/A |
| | No flashover or breakdown | 500 V | Р |



Page 7 of 18 Report No.: 3006889.50-QUA/LI

| | IEC 60968 AND/OR EN 60968 | | | | |
|--------|--|---------------------|---------|--|--|
| Clause | Requirement – Test | Result - Remark | Verdict | | |
| 8 | MECHANICAL STRENGTH | MECHANICAL STRENGTH | | | |
| | Torsion resistance | | N/A | | |
| | The cap is remain firmly attached when subjected to torque levels | | N/A | | |
| | - B22d3 Nm : | | N/A | | |
| | - B15d1,15 Nm: | | N/A | | |
| | - E26 and E273 Nm: | | N/A | | |
| | - E14 | | N/A | | |
| | Torque increased continuously from zero to specified value | | N/A | | |
| | Uncemented caps; relative movement between cap and bulb does not exceed 10 | | N/A | | |
| | After mechanical strength test sample complies requirements of accessibility | | N/A | | |

| 9 | CAP TEMPERATURE RISE | | |
|---|---|-----|--|
| | Cap temperature rise ΔT_S not exceeding the condition specified in IEC 60360: | | |
| | - B22d125 K: | N/A | |
| | - B15d120 K: | N/A | |
| | - E27120 K: | N/A | |
| | - E14120 K: | N/A | |
| | - GU5,3120 K: 22,0 K | Р | |
| | - E26under consideration | N/A | |

| 10 | RESISTANCE TO HEAT | | Р |
|----|---|--------------------------|-----|
| | External parts of insulating material providing protection against electric shock, and parts of insulating material retaining live parts in position, ball pressure test: | | Р |
| | Part tested; temperature (C);diameter of impression (≤ 2 mm): | PCB; 125 °C; 1,08mm | Р |
| | Part tested; temperature (C); diameter of impression (≤ 2 mm): | Lamp cap; 125 °C; 1,25mm | Р |
| | Part tested; temperature (C); diameter of impression (≤ 2 mm): | | N/A |
| | Part tested; temperature (C); diameter of impression (≤ 2 mm): | | N/A |



Page 8 of 18 Report No.: 3006889.50-QUA/LI

| | IEC 60968 and/or EN 6 | 60968 | |
|---------|--|-----------------|--------|
| Clause | Requirement – Test | Result - Remark | Verdic |
| 11 | RESISTANCE TO FLAME AND IGNITION | | Р |
| | Parts of insulating material retaining live parts in position and external parts of insulating material providing protection against electric shock, glowwire test 650 C | | Р |
| | Part tested; temperature (C) | PCB; 650 °C | Р |
| | Part tested; temperature (C) | Lamp cap; 650 ℃ | Р |
| | Part tested; temperature (C) | | N/A |
| | Part tested; temperature (C) | | N/A |
| | No visible flame and no sustained glowing | | Р |
| | Flames and glowing, extinguish within 30 s: | | N/A |
| | No ignition of the tissue paper | | Р |
| | | | |
| 12 | FAULT CONDITIONS | | N/A |
| | a) In a switch-start circuit, the starter is short-circuited | | N/A |
| | b) Short-circuit across capacitors | | N/A |
| | c) The lamp does not start, because one of the cathodes is broken | | N/A |
| | d) The lamp does not start, although the cathode circuits are intact (de-activated lamp) | | N/A |
| | e) The lamp operates, but one of the cathodes is de-activated or broken (rectifying effect) | | N/A |
| | f) Opening or bridging other points in the circuit where the diagram indicates that such a fault condition may impair safety | | N/A |
| | COMMON MODIFICATIONS (EN 60968:1990) | | N/A |
| 5, 6, 8 | Delete all references to E26 lamp caps | | N/A |

| 12 | TABLE : tests of fault conditions (Refer cl.13 of IEC 62031) | | | | | |
|------|--|--------------------|---------------------|-------------------|--|--------|
| part | 0,9xU _n | 1,1xU _n | short- circuited | dis- connected | | Hazard |
| | | | | | | |



| | IEC 60968 and/or EN 60968 | | | | |
|--------|---------------------------|--|-----------------|---------|--|
| Clause | Requirement + Test | | Result - Remark | Verdict | |

ANNEX 1 : Additional requirement of IEC 62031 —

| 13 | FAULT CONDITIONS | | Р | | |
|----------|---|----------------------|-----|--|--|
| 13.1 | In compliance with IEC 61347-1 (clause numbers between parentheses refer to IEC 61347-1) | | | | |
| | When operated under fault conditions the LED-module: | | | | |
| | - does not emit flames or molten material | | Р | | |
| | - does not produce flammable gases | | Р | | |
| | - protection against accidental contact not impaired | | Р | | |
| | Thermally protected controlgear does not exceed the marked temperature value | | N/A | | |
| | Fault conditions: capacitors, resistors or inductors without proof of compliance with relevant specifications have been short-circuited or disconnected | (see appended table) | Р | | |
| - (14.1) | Short-circuit of creepage distances and clearances if less than specified in clause 16 in Part 1 (except between live parts and accessible metal parts) | (see appended table) | N/A | | |
| | Distances on printed boards provided with coating according to IEC 60664-3 | | N/A | | |
| - (14.2) | Short-circuit or interruption of semiconductor devices | (see appended table) | Р | | |
| - (14.3) | Short-circuit across insulation consisting of lacquer, enamel or textile | (see appended table) | N/A | | |
| - (14.4) | Short-circuit across electrolytic capacitors | (see appended table) | Р | | |
| - (14.5) | During the tests, a five-layer tissue paper, where the test specimen is wrapped, does not ignite | | Р | | |
| | After the tests the insulation resistance with d.c. 500 V ($M\Omega$) are \geq 1 $M\Omega$ | | Р | | |
| | Temperature declared thermally protected LED-modules fulfil the requirements in Annex C of IEC 61437-1 | | N/A | | |
| 13.2 | Module withstands overpower condition >15 min. | | N/A | | |
| | Module with automatic protective device or power limiter, test performed 15 min. at limit. | | N/A | | |
| | During the tests, tissue paper, spread below module, does not ignite | | N/A | | |

| 15 | CONSTRUCTION | |
|----|---|---|
| | Wood, cotton, silk, paper and similar fibrous | Р |
| | material not used as insulation | |



| IEC 60968 and/or EN 60968 | | | | |
|---------------------------|--------------------|--|-----------------|---------|
| Clause | Requirement + Test | | Result - Remark | Verdict |

ANNEX 1 : Additional requirement of IEC 62031 —

| 16 | CREEPAGE DISTANCES AND CLEARANCES | N/A | |
|----|--|------------------------|-----|
| | Creepage and distances and clearances in compli | iance with IEC 60598-1 | N/A |
| | Class of protection: | Class III | _ |
| | Working voltage (V): | 12 V | _ |
| | Voltage form: | Sinusoidal | _ |
| | PTI: | < 600 | _ |
| | Rated pulse voltage (kV): | - | _ |
| | (1) Live parts of different polarity: cr (mm); cl (mm) | | N/A |
| | (2) Live parts and accessible parts: cr (mm); cl (mm): | | N/A |
| | (3) Parts becoming live: cr (mm); cl (mm): | | N/A |
| | (4) Outer surface of cable: cr (mm); cl (mm) : | | N/A |
| | (5) Live parts of switches: cr (mm); cl (mm): | | N/A |
| | (6) Live parts and supporting surface: cr (mm); cl (mm): | | N/A |

| 17 (17) | SCREWS, CURRENT-CARRYING PARTS AND CONNECTIONS | | |
|----------|---|-----|--|
| | Screws, current-carrying parts and connections in compliance with IEC 60598-1 (clause numbers between parentheses refer to IEC 60598-1) | | |
| (4.11) | Electrical connections: | Р | |
| (4.11.1) | Contact pressure | Р | |
| (4.11.2) | Screws: | N/A | |
| | - self-tapping screws | N/A | |
| | - thread-cutting screws | N/A | |
| | - at least two self-tapping screws | N/A | |
| (4.11.3) | Screw locking: | N/A | |
| | - spring washer | N/A | |
| | - rivets | N/A | |
| (4.11.4) | Material of current-carrying parts | Р | |
| (4.11.5) | No contact to wood No wood | N/A | |
| (4.12) | Mechanical connections and glands: | | |
| (4.12.1) | Mechanical stress | Р | |
| | Screws not made of soft metal | N/A | |
| | | | |



| | IEC 60968 and/or EN 609 | 968 | |
|----------|---|---------|-----|
| Clause | Requirement + Test | Verdict | |
| | ANNEX 1 : Additional requirement of IEC 62031 | | |
| | Screws of insulating material | | N/A |
| | Torque test: part; torque (Nm): | | N/A |
| | Torque test: part; torque (Nm): | | N/A |
| | Torque test: part; torque (Nm): | | N/A |
| (4.12.2) | Screw diameter < 3 mm screwed into metal | | N/A |
| (4.12.3) | Void | | _ |
| (4.12.4) | Locked connections | | N/A |
| (4.12.5) | Screwed glands: force (N): | | N/A |
| | • | 1 | • |
| 19 | RESISTANCE TO CORROSION | | N/A |

| 19 | RESISTANCE TO CORROSION | |
|----|--|-----|
| | Resistance to corrosion in compliance with IEC 61347-1 | N/A |
| | Rust protection: | |
| | - test according 4.18.1 of IEC 60598-1 | N/A |
| | - adequate varnish on the outer surface | N/A |

| 14 | TABLE: tests of fault conditions | Р |
|------|----------------------------------|--------|
| Part | Simulated fault | Hazard |
| C1 | Short-circuited LED switched off | NO |



Report No.: 3006889.50-QUA/LI Page 12 of 18

ANNEX 2: Components

| object/part No. | code | manufacturer/ trademark | type/model | technical data | | mark(s) of conformity |
|-----------------|------|----------------------------|-----------------|------------------------------|-------------------|-----------------------|
| PCB | С | - | JD-F | FR4 | IEC / EN 60968 | Test with appliance |
| LED | С | - | ES- CABLV45B | InGaN Venus Blue LED Chip | IEC / EN | Test with appliance |

The codes above have the following meaning:

- The component is replaceable with another one, also certified, with equivalent characteristics The component is replaceable if authorised by the test house
- В
- Integrated component tested together with the appliance С
- D - Alternative component



Report No.: 3006889.50-QUA/LI

Page 13 of 18

| ZC | ANNEX ZC, NATIONAL DEVIATIONS (AUS) | |
|-------------|---|-----|
| 1 | GENERAL | _ |
| 1.1 | SCOPE | _ |
| 3 | GENERAL REQUIREMENT AND GENERAL TEST REQUIREMENTS | |
| 4 | MARKING | Р |
| 5 | INTERCHANGEABILITY | N/A |
| 5.1 and 5.2 | For Edison screw lamp holder, is checked by measurement and by inserting the lamp cap into a lamp holder complying with AS 3140 | N/A |
| | For Bayonet cap lamp holder, is checked by measurement and by inserting the lamp cap into a lamp holder complying with AS 3117 | N/A |
| 6 | PROTECTION AGAINST ELECTRIC SHOCK | N/A |
| | Edison screw caps compliance with gauge IEC 60061-3, sheet 7006-51A for E27 caps or by measurement | N/A |
| | and sheet 7006-55 for E14 caps or by measurement | N/A |
| 7 | INSULATION RESISTANCE AND ELECTRIC STRENGTH AFTER HUMIDITY TREATMENT | Р |
| 8 | MECHANICAL STRENGTH | Р |
| | Other appropriate holders can be used except in the case of uncemented caps | N/A |
| 9 | CAP TEMPERATURE RISE | Р |
| 10 | RESISTANCE TO HEAT | Р |
| 11 | RESISTANCE TO FLAME AND IGNITION | Р |
| | Base material of any printed circuit boards together with any coating or encapsulation is subject to the needle-flame test in accordance with AS/NZS 4695.2.2 | Р |
| | Not carried out on base material that is made of material classified as FV-0 according to AS/NZS 4695.707 | N/A |
| 12 | FAULT CONDITIONS | |



Page 14 of 18 Report No.: 3006889.50-QUA/LI

Sample Photo



Outlook -50-32MR



Outlook -50-32MR




Page 15 of 18 Report No.: 3006889.50-QUA/LI

Sample Photo



LED - 2900K



LED - 4200K



Page 16 of 18 Report No.: 3006889.50-QUA/LI

Sample photo



LED - 5500K



Construction



Page 17 of 18 Report No.: 3006889.50-QUA/LI





Construction




Construction




Page 18 of 18 Report No.: 3006889.50-QUA/LI

Sample Photo



PCB



PCB